

Caution Regarding Forward-Looking Information and Non-IFRS Performance Measures

Certain of the statements made and information contained herein is "forward-looking information" within the meaning of applicable Canadian securities laws. All statements of historical facts included in this document constitute forward-looking information, including but not limited to statements regarding the Company's plans, prospects and business strategies; the significant growth potential to the Company's portfolio of assets and expected synergies and potential for cost savings; the potential to unlock additional upside; expectations regarding the world shifting to a lower carbon future; the Company's expectations regarding liquidity; the anticipated development of Josemaria and other growth projects; anticipated cash costs and capital expenditures; expectations regarding 2023 production guidance; the Company's guidance on the timing and amount of future production and its expectations; regardings the results of operations; expected costs; permitting requirements and timelines; timing and amount of future production and its expectations regarding the results of operations; expected costs; permitting requirements and timelines; timing and amount of future production and its expectations; the results of operations; expected costs; permitting requirements and timelines; timing and possible outcome of pending litigation; the results of any Preliminary Economic Assessment, Feasibility Study, or Mineral Reserve estimations, life of mine estimates, and mine and mine

Forward-looking information is necessarily based upon various estimates and assumptions including, without limitation, the expectations and beliefs of management, including that the Company can achieve certain synergies, access financing, appropriate equipment and sufficient labour; assumed and future price of copper, nickel, zinc, gold and other metals; anticipated costs; ability to achieve goals; the prompt and effective integration of acquisitions; that the political environment in which the Company operates will continue to support the development and operation of mining projects; and assumptions related to the factors set forth below. While these factors and assumptions are considered reasonable by Lundin Mining as at the date of this document in light of management's experience and perception of current conditions and expected developments, these statements are inherently subject to significant business, economic and competitive uncertainties and contingencies. Known and unknown factors could cause actual results to differ materially from those projected in the forward-looking statements and undue reliance should not be placed on such statements and information. Such factors include, but are not limited to: the inability to satisfy the conditions of the Term Loan; global financial conditions, market volatility and inflation, including pricing and availability of key supplies and services; risks inherent in mining including but not limited to risks to the environment, industrial accidents, catastrophic equipment failures, unusual or unexpected geological formations or unstable ground conditions, and natural phenomena such as earthquakes, flooding or unusually severe weather; uninsurable risks; project financing risks, liquidity risks and limited financial resources; volatility and fluctuations in metal and commodity demand and prices; delays or the inability to obtain, retain or comply with permits; significant reliance on a single asset; reputation risks related to negative publicity with respect to the Company or the mining industry in general; health and safety risks; risks relating to the development of the losemaria Project; inability to attract and retain highly skilled employees; risks associated with climate change; compliance with environmental, health and safety laws and regulations; unavailable or inaccessible infrastructure, infrastructure failures, and risks related to ageing infrastructure; risks inherent in and/or associated with operating in foreign countries and emerging markets, including with respect to foreign exchange and capital controls; economic, political and social instability and mining regime changes in the Company's operating jurisdictions, including but not limited to those related to permitting and approvals, environmental and tailings management, labour, trade relations, and transportation; risks relating to indebtedness; the inability to effectively compete in the industry; risks associated with acquisitions and related integration efforts, including the ability to achieve anticipated benefits, unanticipated difficulties or expenditures relating to integration and diversion of management time on integration; changing taxation regimes; risks related to mine closure activities, reclamation obligations, environmental liabilities and closed and historical sites; reliance on key personnel and reporting and oversight systems, as well as third parties and consultants in foreign jurisdictions; information technology and cybersecurity risks; risks associated with the estimation of Mineral Resources and Mineral Reserves and the geology, grade and continuity of mineral deposits including but not limited to models relating thereto; actual ore mined and/or metal recoveries varying from Mineral Resource and Mineral Reserve estimates, estimates, of grade, tonnage, dilution, mine plans and metallurgical and other characteristics; ore processing efficiency; community and stakeholder opposition; financial projections, including estimates of future expenditures and cash costs, and estimates of future production may not be reliable; enforcing legal rights in foreign jurisdictions; environmental and regulatory risks associated with the structural stability of waste rock dumps or tailings storage facilities; activist shareholders and proxy solicitation matters; risks relating to dilution; regulatory investigations, enforcement, sanctions and/or related or other litigation; risks relating to payment of dividends; counterparty and customer concentration risks; the estimation of asset carrying values; risks associated with the use of derivatives; relationships with employees and contractors, and the potential for and effects of labour disputes or other unanticipated difficulties with or shortages of labour or interruptions in production; conflicts of interest; existence of a significant shareholder; exchange rate fluctuations; challenges or defects in title; internal controls; compliance with foreign laws; potential for the allegation of fraud and corruption involving the Company, its customers, suppliers or employees, or the allegation of improper or discriminatory employment practices, or human rights violations; the threat associated with outbreaks of viruses and infectious diseases; risks relating to minor elements contained in concentrate products; and other risks and uncertainties, including but not limited to those described in the "Risk and Uncertainties" section of the Company's Annual Information Form and the "Managing Risks" section of the Company's MD&A for the year ended December 31, 2022, which are available on SEDAR at www.sedarplus.ca under the Company's profile.

All of the forward-looking statements made in this document are qualified by these cautionary statements. Although the Company has attempted to identify important factors that could cause actual results to differ materially from those contained in forward-looking information, there may be other factors that cause results not to be as anticipated, estimated, forecast or intended and readers are cautioned that the foregoing list is not exhaustive of all factors and assumptions which may have been used. Should one or more of these risks and uncertainties materialize, or should underlying assumptions prove incorrect, actual results may vary materially from those described in forward-looking information. Accordingly, there can be no assurance that forward-looking information will prove to be accurate and forward-looking information is not a guarantee of future performance. Readers are advised not to place undue reliance on forward-looking information. The forward-looking information or obligation to update or revise forward-looking information or to explain any material difference between such and subsequent actual events, except as required by applicable law.

Non-IFRS Measures

Lundin Mining has included certain non-IFRS measures in this document such as realized price per pound, adjusted earnings, adjusted EBITDA, adjusted operating cash flow, free cash flow, net cash (debt), cash cost, and expansionary capital expenditures. Please see the Management's Discussion and Analysis ("MD&A") for three months ended June 30, 2023, for discussion of non-GAAP measures and reconciliations, which information is incorporated by reference herein and which is available under the Company's profile on SEDAR at www.sedarplus.ca. Lundin Mining believes that these measures, in addition to conventional measures prepared in accordance with International Financial Reporting Standards ("IFRS"), provide investors an improved ability to evaluate the underlying performance of Lundin Mining. The non-IFRS measures are intended to provide additional information and should not be considered in isolation or as a substitute for measures of performance prepared in accordance with IFRS. These measures do not have any standardized meaning prescribed under IFRS, and therefore may not be comparable to other issuers.

Note: All dollar amounts are in US dollars unless otherwise denoted.

lundin mining

Participants

Peter Rockandel CEO

Teitur Poulsen SVP & CFO

Juan Andres Morel SVP & COO



Caserones team at site



Operational Performance

- produced approximately 95,000 t of copper-equivalent metal¹ during the quarter
- production in line with plan; guidance continues to be weighted to H2/23
- Caserones had a strong H1/23 producing almost 70,000 t copper⁴
- cash cost guidance improved for Chapada and Zinkgruvan on lower consumables pricing and higher by-product credits



Strong Cash Flows & Liquidity

- attributable net earnings of nearly \$60M and adjusted EBITDA² of over \$160M
- adjusted operating cash flow² of over \$110M
- existing liquidity of approximately \$1.6B today (including \$800M term loan)
- regular quarterly dividend of C\$0.09/sh; C\$0.36/sh annualized for a 3.1% yield³



Advancing Meaningful Growth

- closed acquisition of initial 51% stake of Caserones copper-molybdenum mine⁴ in early Q3/23;
 option to acquire additional 19% to increase ownership to 70% for \$350M
- advancing Josemaria project; procurement ongoing and engineering studies progressing
- Candelaria Underground Expansion Project (CUGEP)
- Saúva high-grade copper-gold deposit continues to expand with drilling

^{1. 100%} basis. Calculated based on Q2/23 actual production and metal prices of Cu: \$3.84/lb, Zn: \$1.15/lb, Ni: \$10.12/lb, Pb: \$0.96/lb, Au: \$1,976/oz and \$24.13/oz Ag.

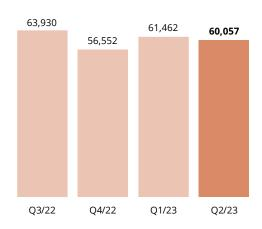
^{2.} Adjusted EBITDA and adjusted operating cash flow are non-GAAP measures. Please see Lundin Mining's MD&A for the three months ended June 30, 2023 for discussion on non-GAAP and other performance measures.

^{3.} Based on current annualized dividend of C\$0.36 per common share and Lundin Mining's August 1, 2023 closing share price of C\$11.75 per share.

^{4.} Please refer to press release of July 13, 2023, entitled "Lundin Mining Announces Closing of the Acquisition of Majority Interest in the Caserones Copper-Molybdenum Mine in Chile and Commitments for New \$800 Million Term Loan".

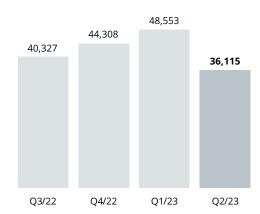
Copper

production of over 60 kt



- QOQ inline with previous production
- annual guidance of 296-325 kt reiterated¹

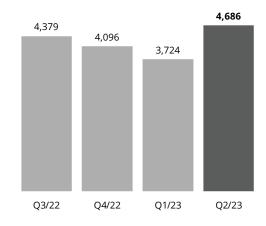
Zinc production of over 36 kt



- downtime at Zinkgruvan to tie in sequential flotation circuit
- annual guidance of 180-195 kt

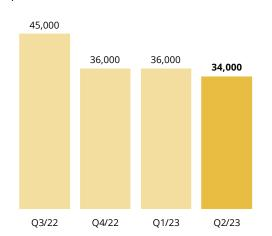
Nickel

production of 4.7 kt



- 25% increase QOQ
- higher throughput and grades
- annual guidance of 13-16 kt reiterated

Gold production of 34 koz

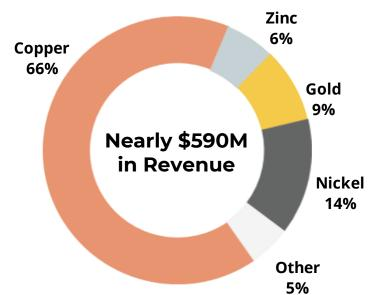


annual guidance of 140-150 koz reiterated

^{1.} Includes half year guidance from Caserones on a 100% basis. Guidance as announced by news release "Lundin Mining Announces 2022 Production Results & Provides 2023 Guidance" dated January 12, 2023 and "Lundin Mining Announces Closing of the Acquisition of Majority Interest in the Caserones Copper-Molybdenum Mine in Chile and Commitments for New \$800 Million Term Loan" for Caserones dated July 13, 2023.

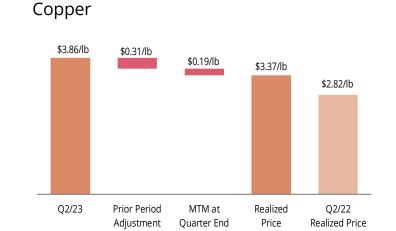
Metal Mix

Revenue by Metal



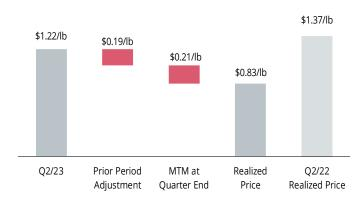
 revenue impacted by ~\$75M of prior period price adjustments

Realized Prices

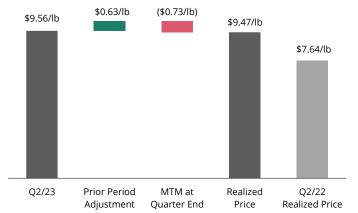


| Provisionally priced at end of Q2/23 | Effect on revenu of 10% price chang | | | | |
|--------------------------------------|-------------------------------------|--|--|--|--|
| 82,405 t of copper at \$3.77/lb | \$68.5M | | | | |
| 27,637 t of zinc at \$1.08/lb | \$6.6M | | | | |
| 1,668 t of nickel at \$9.25/lb | \$3.4M | | | | |





Nickel

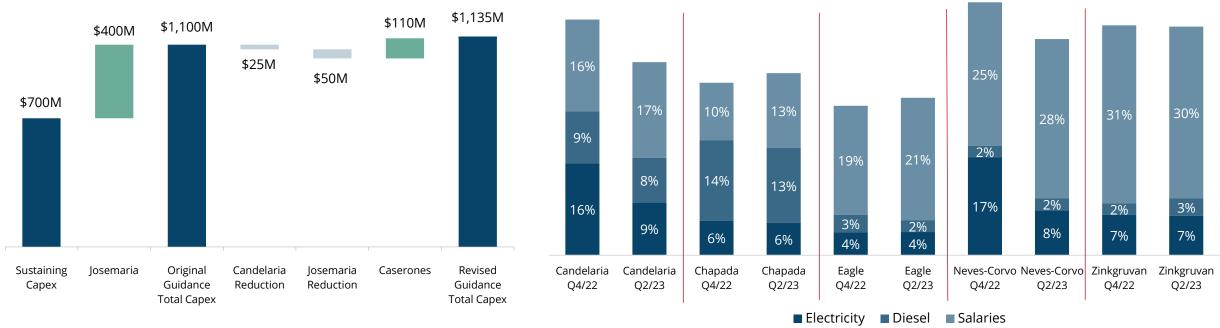


Q2/2023 Operating Costs

| | Candelaria | Chapada | Eagle | Neves-Corvo | Zinkgruvan |
|------------------------|---------------------|---------------------|---------------------|---------------------|-------------------|
| Production costs | \$185M | \$80M | \$46M | \$76M | \$18M |
| Cash cost ¹ | \$2.14/lb of copper | \$2.69/lb of copper | \$1.88/lb of nickel | \$3.99/lb of copper | \$0.24/lb of zinc |
| Sustaining capex | \$123M | \$20M | \$4M | \$22M | \$16M |

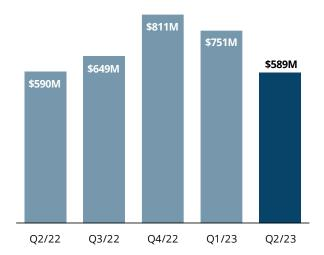
2023 Capex Guidance

Q2/23 vs. Q4/22 Operating Cost Drivers

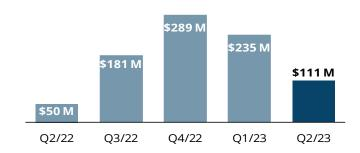


^{1.} Cash cost is a non-GAAP. Please see Lundin Mining's MD&A for the three months ended June 30, 2023 for discussion on non-GAAP and other performance measures.

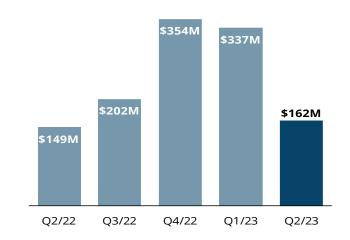
Revenue of nearly \$590M



Adjusted Operating Cash Flow¹ of over \$110M



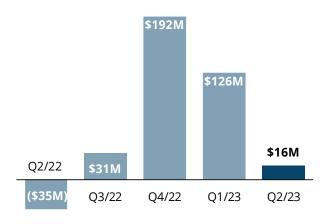
Adjusted EBITDA¹ of over \$160M



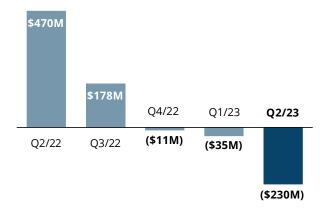
Free Cash Flow from Operations¹ of over \$20M



Adjusted Earnings (Loss)¹

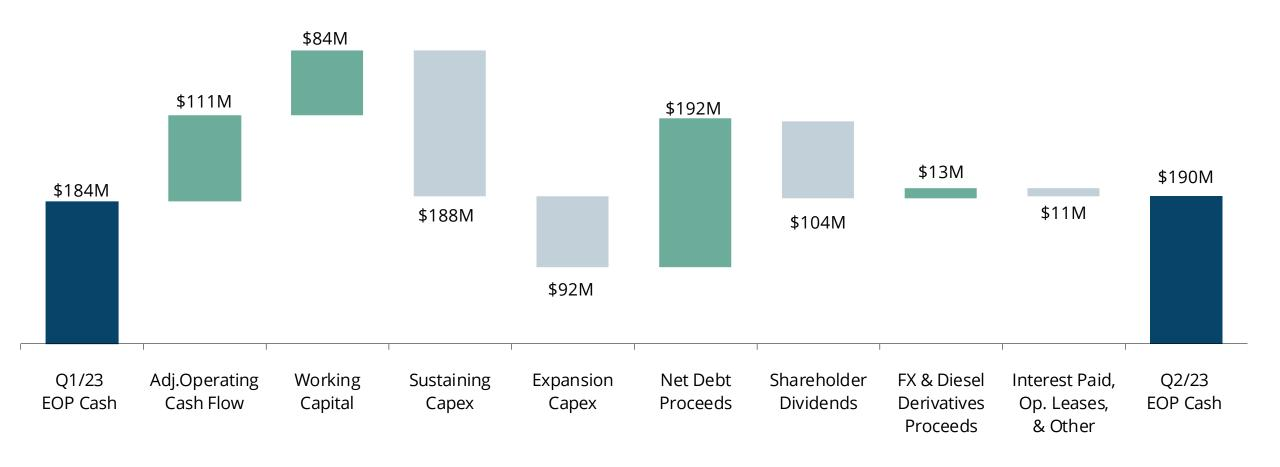


Net Cash (Debt)¹ Position



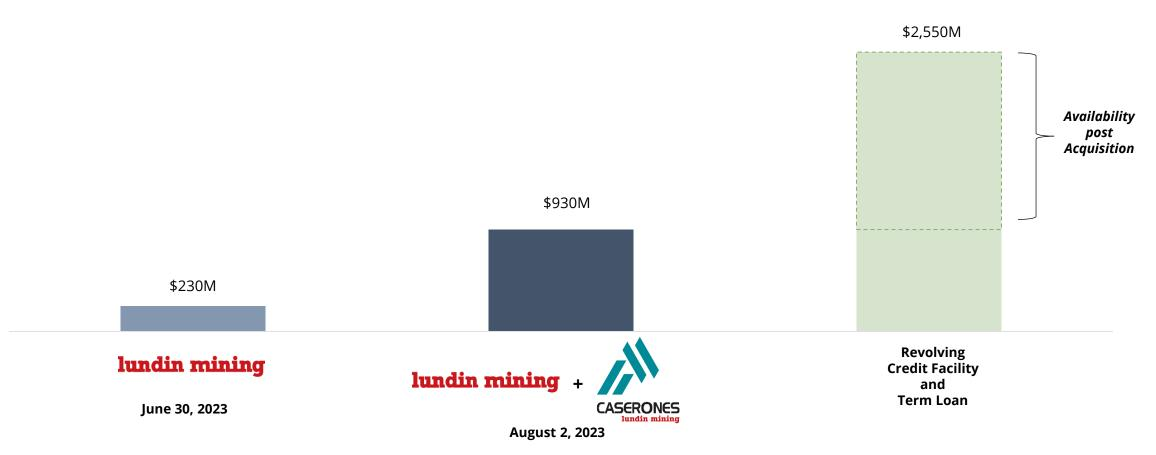
^{1.} For the three months ended June 30, 2023, net earnings were \$61.3M, cashflow from operations were \$194.8M and cash and equivalents was \$190.2. Adjusted EBITDA, adjusted earnings (loss), adjusted operating cash flow, free cash flow from operations and net cash (debt) are non-GAAP measures. Please see Lundin Mining's MD&A for the three months ended June 30, 2023 for discussion on non-GAAP and other performance measures.

Key Changes in Cash



Net Debt1

\$230M as of June 30, 2023



^{1.} These are non-GAAP measures. Please see the Management's Discussion and Analysis ("MD&A") for the year ended December 31, 2022, for discussion of non-GAAP measures and reconciliations, which information is incorporated by reference herein and which is available under the Company's profile on SEDAR at www.sedarplus.ca. On a 100% basis. Caserones and Lundin Mining attributable net debt as of August 2, 2023 is \$980M, see MD&A ended June 30, 2023 for further information.

Sauva



Meaningful Scale & Material Growth

Copper Production Profile^{3,4} (kt)

Caserones Acquisition

- large-scale, long-life copper-molybdenum operation
- option to acquire additional 19% stake to increase ownership to 70% for \$350M
- proximity to Candelaria and Josemaria introduces opportunities to realize supply, logistical and management synergies
- significant exploration potential within ~58,000 ha land package

Josemaria Project

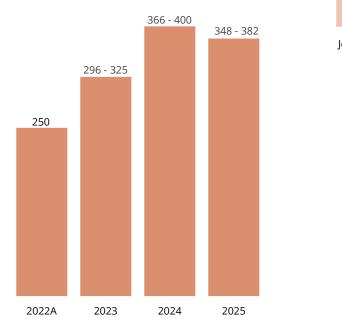
- nearly 160 kt of copper, over 300 koz gold, and 1.3 Moz silver in first 8 years¹
- progressing capital cost and project schedule update study work

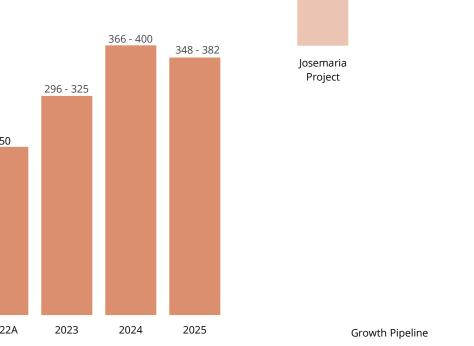
Candelaria Underground Expansion Project

CUGEP has potential production at Candelaria

Chapada Expansion Opportunities

 evaluating opportunities to best exploit significant Mineral Resource² base and high-grade Saúva deposit





^{1.} Unless otherwise noted, all information (including scientific and technical information) relating to the Companies assets contained in this presentation has been derived from or is based on technical reports filed under Lundin Mining's SEDAR profile at www.sedarplus.ca. 2. For more information, please refer Company's news release dated February 8, 2023, entitled "Lundin Mining Announces 2022 Mineral Resource and Mineral Reserve Estimates" on the Company's website (www.lundinmining.com).

^{3.} Based on 2022 actual production as reported by the Company.

^{4.} Copper production guidance for 2023 - 2025 is as announced by news release entitled, "Lundin Mining Announces 2022 Production Results & Provides 2023, Copper production guidance for 2023 is as most recently disclosed in Lundin Mining's MD&A for the year ended December 31, 2022, and for H2/23 as announced by news release entitled, "Lundin Mining Announces Closing of the Acquisition of Majority Interest in the Caserones Copper-Molybdenum Mine in Chile and Commitments for New \$800 Million Term Loan" for Caserones. Growth pipeline potential copper production is illustrative.

Vicuña District Exploration Potential

- significant potential to further increase value in the district leveraging Lundin Mining's expertise
- positioned to be the potential center of future development and expansion within the highly prospective district

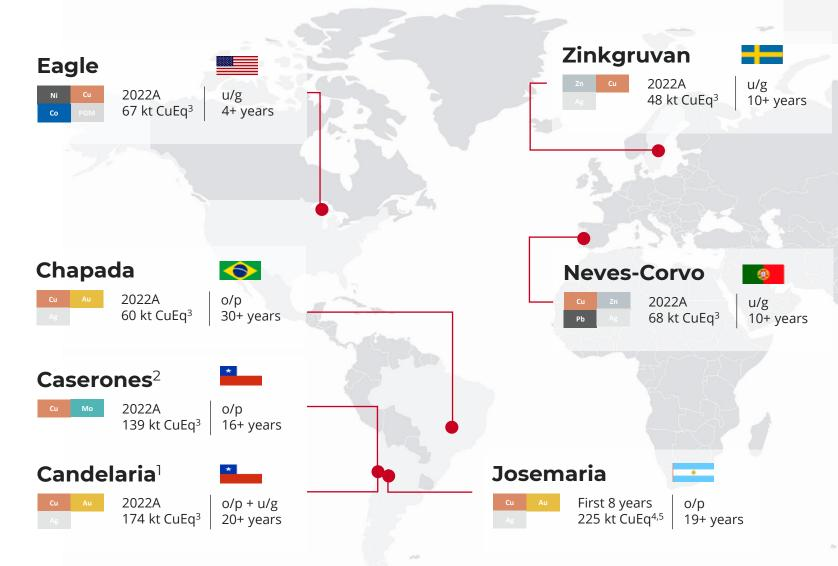
- Josemaría Claims
- Las Pailas Claims (application in process)
- Exploration Targets
- Porphyry Alteration
- Planned Josemaría Project Infrastructure



Mining the metals essential today and for the world's shift to a lower carbon future

+550,000t

pro-forma copper-equivalent production in 2022^{1,2,3}



^{1.} Production shown on a 100% basis, Lundin Mining holds an 80% interest in Candelaria and a 51% interest in Caserones.

^{2.} Please refer to press release of July 13, 2023, entitled "Lundin Mining Announces Closing of the Acquisition of Majority Interest in the Caserones Copper-Molybdenum Mine in Chile and Commitments for New \$800 Million Term Loan".

^{3. 2022}A consolidated copper equivalent production on a 100% basis, converted using 2022 average metal prices (Ću \$3.99/lb, Zn \$1.56/lb, Au \$1,802/oz, Ag \$21.79/oz, Pb \$0.97/lb, Ni \$11.62/lb, Mo \$19.80/lb).

^{4.} Copper equivalent production converted based on LT consensus metal prices (Cu \$3.70/lb, Au \$1,680/oz, Ag \$22.30/oz).

^{5.} Unless otherwise noted, all information (including scientific and technical information) relating to the Companies assets contained in this presentation has been derived from or is based on technical reports filed under Lundin Mining's or Josemaria Resources SEDAR profile at www.sedarplus.ca.

lundin mining

Pavisad Guidanca

2023 Guidance¹

| | Guidance | | Revised Guidance | | | | |
|------------------------------------|---------------------|-----------------|--------------------------|------------------|---------|-----------|--------------------------|
| | Production | | Production | | | | |
| | (t, oz; contained m | netal in conc.) | Cash Cost ^{2,3} | (t, oz; containe | d metal | in conc.) | Cash Cost ^{2,3} |
| Candelaria (100%) | 145,000 - | 155,000 | \$1.80 - \$1.95 | 145,000 | - | 155,000 | \$1.80 - \$1.95 |
| Caserones (100%) ⁴ - H2 | 60,000 - | 65,000 | \$2.30 - \$2.45 | 60,000 | - | 65,000 | \$2.30 - \$2.45 |
| Chapada | 43,000 - | 48,000 | \$2.55 - \$2.75 | 43,000 | - | 48,000 | \$2.35 - \$2.55 |
| Eagle | 12,000 - | 15,000 | | 12,000 | - | 15,000 | |
| Neves-Corvo | 33,000 - | 38,000 | \$2.10 - \$2.30 | 33,000 | - | 38,000 | \$2.10 - \$2.30 |
| Zinkgruvan | 3,000 - | 4,000 | | 3,000 | - | 4,000 | |
| Total | 296,000 - | 325,000 | | 296,000 | - | 325,000 | |
| | | | | | | | |
| Neves-Corvo | 100,000 - | 110,000 | | 100,000 | - | 110,000 | |
| Zinkgruvan | 80,000 - | 85,000 | \$0.60 - \$0.65 | 80,000 | - | 85,000 | \$0.45 - \$0.50 |
| Total | 180,000 - | 195,000 | | 180,000 | - | 195,000 | |
| | | | | | | | |
| Candelaria (100%) | 85,000 - | 90,000 | | 85,000 | - | 90,000 | |
| Chapada | 55,000 - | 60,000 | | 55,000 | - | 60,000 | |
| Total (oz) | 140,000 - | 150,000 | | 140,000 | - | 150,000 | |
| | | | | | | | |
| Eagle | 13,000 - | 16,000 | \$1.50 - \$1.65 | 13,000 | - | 16,000 | \$2.30 - \$2.45 |
| Total | 13,000 - | 16,000 | | 13,000 | - | 16,000 | |

Guidance

Au

Ni Nickel

^{1.} Guidance as announced by news release "Lundin Mining Announces 2022 Production Results & Provides 2023 Guidance" dated January 12, 2023 and "Lundin Mining Announces Closing of the Acquisition of Majority Interest in the Caserones Copper-Molybdenum Mine in Chile and Commitments for New \$800 Million Term Loan" for Caserones dated July 13, 2023. For historical comparatives see the Management's Discussion and Analysis for the year ended December 31, 2022, for discussion of cash cost, sustaining and expansionary capital expenditures non-GAAP measures.

^{2.} Based on various assumptions and estimates, including but not limited to production volumes, as noted above, commodity prices (Cu: \$3.75/lb, Zn: \$1.30/lb, Pb: \$0.90/lb, Au: \$1,750/oz, and Ag: \$22.00/oz), foreign exchange rates (€/USD:1.00, USD/SEK:10.50, CLP/USD:850 and USD/BRL:5.00) and operating costs.

^{3. 68%} of Candelaria's total gold and silver production are subject to a streaming agreement, and silver production at Zinkgruvan and Neves-Corvo are also subject to streaming agreements. Candelaria cash costs are calculated based on receipt of approximately \$425/oz of gold and \$4.25/oz of silver in 2023. Chapada cash costs are calculated on a by-product basis and do not include the effects of its copper stream agreements. Effects of the copper stream agreements are reflected in copper revenue and will impact realized price per pound.

^{4.} Represents guidance for the second half of 2023 only.

2023 Guidance¹

Capital Expenditures^{1,2} (\$M)

| Sustaining Capital | Guidance | Revisions | Revised Guidance |
|---|----------|-----------|-------------------------|
| Candelaria (100% basis) | 400 | (25) | 375 |
| Caserones (100% basis) ³ - H2 Only | 110 | - | 110 |
| Chapada | 70 | - | 70 |
| Eagle | 20 | - | 20 |
| Neves-Corvo | 130 | - | 130 |
| Zinkgruvan | 70 | - | 70 |
| Other | 10 | - | 10 |
| Total Sustaining Capital | 810 | (25) | 785 |
| Josemaria Project | 400 | (50) | 350 |
| Total Capital Expenditures | 1,210 | (75) | 1,135 |

 \$45M to be invested in 2023 exploration programs, including nearly 170,000 m of drilling

^{1.} Capital guidance as announced by news release "Lundin Mining Announces 2022 Production Results & Provides 2023 Guidance" dated January 12, 2023 and "Lundin Mining Announces Closing of the Acquisition of Majority Interest in the Caserones Copper-Molybdenum Mine in Chile and Commitments for New \$800 Million Term Loan" for Caserones dated July 13, 2023. For historical comparatives see the Management's Discussion and Analysis for the year ended December 31, 2022, for discussion of cash cost, sustaining and expansionary capital expenditures non-GAAP measures.

^{2.} Based on various assumptions and estimates, including but not limited to foreign exchange rates (€/USD:1.00, USD/SEK:10.50, CLP/USD:850 and USD/BRL:5.00) and costs. .

^{3.} Represents guidance for the second half of 2023 only.

NI 43-101

Unless otherwise indicated, Lundin Mining Corporation (the "Company") has prepared the technical information in this presentation including Mineral Resource estimates ("Technical Information") based on information contained in the technical reports and news releases (collectively the "Disclosure Documents") available under the Company's profile and the profile of the Company's wholly-owned subsidiary, Josemaria Resources Inc. ("Josemaria Resources") (100% owner of the Josemaria Project) on SEDAR at www.sedarplus.ca. Each Disclosure Document was prepared by or under the supervision of a qualified Person") as defined in National Instrument 43-101 – Standards of Disclosure for Mineral Projects of the Canadian Securities Administrators ("NI 43-101"). For readers of fully understand the information in this presentation, they should read the technical reports identified below in their entirety, including all qualifications, assumptions and exclusions that relate to the information set out in this presentation which qualifies the Technical Information. Readers are advised that Mineral Resource estimates that are not Mineral Reserves do not have demonstrated economic viability. The Disclosure Documents are each intended to be read as a whole, and sections should not be read or relied upon out of context. The Technical Information is subject to the assumptions and qualifications contained in the Disclosure Documents.

The Technical Information in this presentation has been prepared in accordance NI 43-101. Mr. Barha has verified the data disclosed in this presentation and no limitations were imposed on his verification process.

Mineral Resource and Mineral Reserve estimates are shown on a 100% basis and Lundin Mining's share is reported reflecting 80% ownership of Caserones. The Measured and Indicated Mineral Resource estimates are inclusive of those Mineral Resource estimates modified to produce the Mineral Reserve estimates, with the exception of Josemaria and Suruca are effective as at December 31, 2022. The Josemaria Mineral Resource estimates are effective as at July 10, 2020 and the Mineral Reserve estimates are effective as at September 28, 2020. The Suruca Mineral Resource and Mineral Resource and Mineral Resource and Mineral Resource and July 10, 2020 and the Mineral Resource and Mineral Resource and Mineral Resource and Mineral Reserves estimates are effective as at June 30, 2019. Estimates for all operations are prepared by or under the supervision of a Qualified Person as defined in NI 43-101 or have been audited by independent Qualified Persons on behalf of the Company.

Mineral Reserves for all active mines, with the exception of Caserones, have been estimated using metal prices of \$3.35/lb copper, \$1.15/lb zinc, \$0.90/lb lead, \$7.50/lb nickel and \$1,600/oz gold. The Mineral Reserve for Caserones has been estimated using long-term metal prices of \$3.65/lb copper and \$11.45/lb molybdenum. Exchange rates used were EUR/USD 1.25, USD/SEK 7.50, USD/SEK 7.50, USD/SEK 7.50, USD/SEK 7.50 for Mineral Reserve and Mineral Reserve, the metal prices used were \$3.00/lb copper and \$1,250/oz gold and an exchange rate of USD/BRL 3.95. For the Josemaria Mineral Reserve, the metal prices used were \$3.00/lb copper, \$1,500/oz gold and \$18.00/oz silver. For Caserones mine, the metal prices used were \$3.65/lb copper and \$11.45/lb molybdenum.

Candelaria and La Española open pit Mineral Resource estimates are reported within a conceptual pit shell based on metal prices of \$4.02/lb copper and \$1,600/oz gold with cut-off grades of 0.15% and 0.17% copper, respectively. Underground Mineral Resources are estimated at cut-off grades of 0.40% and 0.45% copper for Candelaria underground and Ojos del Salado, respectively. Mineral Reserves for the Candelaria open pit, Española open pit and underground for the Candelaria property are estimated at cut-off grades of 0.15%, 0.17% and 0.44% copper, respectively. Underground Mineral Reserves for the Santos mine at Ojos del Salado is estimated at a cut-off grade of 0.51% copper. Jose Bello Soto, Chief Geological and Resources Modeling, a Registered Member of Chilean Mining Commission, employed by the Candelaria Copper Mining Complex, reviewed and verified the Mineral Resource estimates for Candelaria and Oios del Salado mines. Mr. Bello is a Qualified Person as defined under NI 43-101. Caserones Mineral Resource estimate are reported with an optimized constraining shell with a cutoff grade of 0.13% CuT. The Qualified Person responsible for the Mineral Resource estimate is Mr. Paul Daigle, P.Geo., Associate Principal Geologist with AGP Mining Consultants Inc. Mineral Reserves for Caserones are reported at the point of delivery to the process plant and withina design pit based on optimized Lerchs-Grossmann pit shell. Input parameters include the following: long term copper price of US\$3.65/lb and long term molybdenum price of US\$11.45/lb; a 2.88% net smelter return (NSR) royalty rate; average life-of-mine (LOM) mining cost of US\$2.32/t mined, average LOM copper concentrate processing cost of US\$8.20/t processed, average LOM general and administrative (G&A) costs of US\$3.83/t processed and average desalinated water cost of \$0.75/t processed; average LOM molybdenum concentrate processing cost of US\$24.93/t of concentrate; average LOM dump leach cost of \$1.47/t placed; bench face angles that range from 60-70°; fixed metallurgical recoveries of 82.7%, 53.7%, and 60% for copper concentrate, copper dump leach, and molybdenum concentrate respectively. Cut-off grades are based on block values with positive value blocks classified as ore. Dilution and ore loss are accounted for in the resource model blocks, and no additional ore loss or dilution is applied. The Qualified Person responsible for the estimate is Mr. Kirk Hanson, P.E., Principal Mining Engineer with AGP. The Chapada and Suruca copper-gold Mineral Resource estimates are reported within a conceptual pit shell based on metal prices of \$4.02/lb copper and \$1,800/oz gold and at open pit discard NSR cut-off grade of \$4.72/t. For the Suruca gold only Mineral Resource estimates, cut-off grades of 0.16 g/t gold for oxides and 0.23 g/t for sulphides were used. Mineral Reserves for the Chapada open pit are estimated at metal prices of \$3.35/lb copper and \$1,600/oz gold and at open pit discard NSR cut-off grade of \$4.72/t. For the Suruca gold only Mineral Reserve estimates cut-off grades of 0.19 g/t gold for oxides and 0.30 g/t for sulphides are used. Arthur Oppitz, FAUSIMM, Principal Mining, reviewed and verified the Mineral Reserve estimates for Chapada mine. Mr. Oppitz is Qualified Person as defined under NI 43-101. The Eagle Mineral Resource and Mineral Resource and Mineral Resource are reported using NSR cut-offs of \$138/t, \$140/t and \$156/t for Eagle, Upper Keel and Eagle East zones, respectively. The NSR is calculated on a recovered payable basis considering nickel, copper, cobalt, gold and PGM grades, metallurgical recoveries, prices and realization costs. The Eagle East Mineral Resources are estimated using metal prices for Eagle and Eagle East: \$9,00/lb Ni, \$4,02/lb Cu. The same metal prices used for Upper Keel except for nickel at \$9.60/lb. The Josemaria open pit Mineral Resource estimates are reported within a conceptual pit shell based on metal prices of \$3.00/lb copper, \$1,500/oz gold and \$18.00/oz silver with a cut-off grade of 0.10% copper. Mineral Resource estimates for Josemaria are estimated at cut-off NSR values ranging from \$5.16/t to \$5.22/t, based on metallurgical unit. Mr. Dustin Smiley, P.Eng., Manager, Mine Engineering and Costing, Lundin Mining reviewed and verified the Mineral Reserves estimates for Josemania project. The copper Mineral Resource estimates are reported within geological volumes based on a nominal cut-off grade of 1.0% copper and the zinc Mineral Resource estimates are reported within geological volumes based on a nominal zinc cut-off grade of 4.5% zinc. The copper and zinc Mineral Resource estimates have been calculated using variable NSR values ranging from EUR 44/t to EUR 60/t based on areas and mining methods. The NSR is calculated on a recovered payable basis considering copper, lead, zinc and silver grades, metallurgical recoveries, prices and realization costs. Sandra Santos, CEng MIMMM, Geological Engineer at Neves-Corvo, reviewed and verified the Mineral Resource estimates for the Neves-Corvo mine, Ms. Santos is Qualified Person as defined under NI 43-101. The Mineral Resources at Semblana are estimated above a cut-off grade of 1.0% copper. The Saúva open pit Mineral Resource estimates are reported within a conceptual pit shell based on metal prices of \$4.02/lb copper and \$1,800/oz gold with a cut-off grade of 0.16% copper equivalent. Copper equivalency is based on metallurgical recoveries of 79% for copper and 68% for gold. The zinc Mineral Resources are estimated within optimized stope volumes, using a 3.5 m minimum mining width, based on an area dependent marginal NSR cut-off between SEK 515/t and SEK 710/t. The copper Mineral Resource estimates are reported within optimized stope volumes above a cut-off NSR values ranging from SEK 580/t to SEK 600/t. The zinc and copper Mineral Reserves are estimated at NSR cut-off values ranging from SEK 750/t to SEK 950/t NSR. The NSR is calculated on a recovered payable basis considering copper, lead, zinc and silver grades, metallurgical recoveries, prices and realization costs. Refer to the Company's news release dated February 8, 2023 entitled "Lundin Mining Announces 2022 Mineral Resource and Mineral Reserve Estimates" on the Company's website at www.lundinmining.com.

For further Technical Information on the Company's material properties, refer to the following technical reports, each of which is available on the Company's SEDAR profile at www.sedarplus.ca:

Candelaria: technical report entitled Technical Report for the Candelaria Copper Mining Complex, Atacama Region, Region III, Chile dated February 22, 2023.

Caserones: Caserones Mining Operation, Chile, NI 43-101 Technical Report on the Caserones Mining Operation, dated July 13, 2023

Chapada: technical report entitled Technical Report on the Chapada Mine, Goiás State, Brazil dated October 10, 2019.

Eagle Mine: technical report entitled Technical Report on the Eagle Mine, Michigan, U.S.A. dated February 22, 2023.

Neves-Corvo: technical report entitled NI 43-101 Technical Report on the Neves-Corvo Mine, Portugal dated February 22, 2023.

Josemaria Project: technical report entitled NI 43-101 Technical Report, Feasibility Study for the Josemaria Copper-Gold Project, San Juan Province, Argentina, September 28, 2020, which is available on Josemaria Resources' SEDAR profile at www.sedarplus.ca.