Pareto Securities' Metals & Mining Conference

May 24th, 2023

TSX: LUN NASDAQ STOCKHOLM: LUMI

Cautionary Statements

Caution Regarding Forward-Looking Information and Non-IFRS Performance Measures

Certain of the statements made and information contained herein is "forward-looking information" within the meaning of applicable Canadian securities laws. All statements other than statements of historical facts included in this document constitute forward-looking information, including but not limited to statements regarding the Company's plans, prospects and business strategies; the Company's guidance on the timing and amount of future production and its expectations regarding the results of operations; expected costs; permitting requirements and timelines; timing and possible outcome of pending litigation; the results of any Preliminary Economic Assessment, Feasibility Study, or Mineral Reserve estimations, life of mine estimates, and mine and mine closure plans; anticipated market prices of metals, currency exchange rates, and interest rates; the development and implementation of the Company's Responsible Mining Management System; the Company's ability to comply with contractual and permitting or other regulatory requirements; anticipated exploration and development activities at the Company's projects; expectations and ability to complete the Caserones transaction; and expectations for other economic, business, and/or competitive factors. Words such as "believe", "expect", "anticipate", "contemplate", "target", "plan", "goal", "aim", "intend", "continue", "budget", "estimate", "may", "will", "can", "could", "should", "schedule" and similar expressions identify forward-looking statements.

Forward-looking information is necessarily based upon various estimates and assumptions including, without limitation, the expectations and beliefs of management, including that the Company can access financing, appropriate equipment and sufficient labour: assumed and future price of copper, nickel, zinc, gold and other metals; anticipated costs; ability to achieve goals; the prompt and effective integration of acquisitions; that the political environment in which the Company operates will continue to support the development and operation of mining projects; and assumptions related to the factors set forth below. While these factors and assumptions are considered reasonable by Lundin Mining as at the date of this document in light of management's experience and perception of current conditions and expected developments, these statements are inherently subject to significant business, economic and competitive uncertainties and contingencies. Known and unknown factors could cause actual results to differ materially from those projected in the forward-looking statements and undue reliance should not be placed on such statements and information. Such factors include, but are not limited to: global financial conditions, market volatility and inflation, including pricing and availability of key supplies and services; risks inherent in mining including but not limited to risks to the environment, industrial accidents, catastrophic equipment failures, unusual or unexpected geological formations or unstable ground conditions, and natural phenomena such as earthquakes, flooding or unusually severe weather; uninsurable risks; project financing risks, liquidity risks and limited financial resources; volatility and fluctuations in metal and commodity demand and prices; delays or the inability to obtain, retain or comply with permits; significant reliance on a single asset; reputation risks related to negative publicity with respect to the Company or the mining industry in general; health and safety risks; risks relating to the development of the Josemaria Project; inability to attract and retain highly skilled employees; risks associated with climate change; compliance with environmental, health and safety laws and regulations; unavailable or inaccessible infrastructure, infrastructure failures, and risks related to ageing infrastructure; risks inherent in and/or associated with operating in foreign countries and emerging markets, including with respect to foreign exchange and capital controls; economic, political and social instability and mining regime changes in the Company's operating jurisdictions, including but not limited to those related to permitting and approvals, environmental and tailings management, labour, trade relations, and transportation; risks relating to indebtedness; the inability to effectively compete in the industry; the inability to currently control the Caserones mine and the ability to satisfy the conditions and consummate the Caserones transaction on the proposed terms and expected schedule; risks associated with acquisitions and related integration efforts, including the ability to achieve anticipated benefits, unanticipated difficulties or expenditures relating to integration and diversion of management time on integration; changing taxation regimes; risks related to mine closure activities, reclamation obligations, environmental liabilities and closed and historical sites; reliance on key personnel and reporting and oversight systems, as well as third parties and consultants in foreign jurisdictions; information technology and cybersecurity risks; risks associated with the estimation of Mineral Resources and Mineral Reserves and the geology, grade and continuity of mineral deposits including but not limited to models relating thereto; actual ore mined and/or metal recoveries varying from Mineral Reserve estimates, estimates of grade, tonnage, dilution, mine plans and metallurgical and other characteristics; ore processing efficiency; community and stakeholder opposition; financial projections, including estimates of future expenditures and cash costs, and estimates of future production may not be reliable: enforcing legal rights in foreign jurisdictions; environmental and regulatory risks associated with the structural stability of waste rock dumps or tailings storage facilities; activist shareholders and proxy solicitation matters; risks relating to dilution: regulatory investigations, enforcement, sanctions and/or related or other litigation; risks relating to payment of dividends; counterparty and customer concentration risks; the estimation of asset carrying values; risks associated with the use of derivatives; relationships with employees and contractors, and the potential for and effects of labour disputes or other unanticipated difficulties with or shortages of labour or interruptions in production; conflicts of interest; existence of a significant shareholder; exchange rate fluctuations; challenges or defects in title; internal controls; compliance with foreign laws; potential for the allegation of fraud and corruption involving the Company, its customers, suppliers or employees, or the allegation of improper or discriminatory employment practices, or human rights violations: the threat associated with outbreaks of viruses and infectious diseases: risks relating to minor elements contained in concentrate products; and other risks and uncertainties, including but not limited to those described in the "Risk and Uncertainties" section of the Company's Annual Information Form and the "Managing Risks" section of the Company's MD&A for the year ended December 31, 2022, which are available on SEDAR at www.sedar.com under the Company's profile.

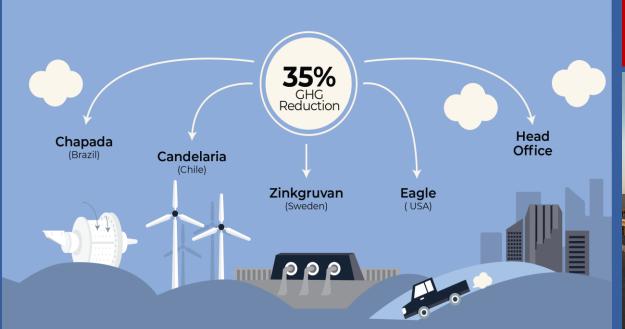
All of the forward-looking statements made in this document are qualified by these cautionary statements. Although the Company has attempted to identify important factors that could cause actual results to differ materially from those contained in forward-looking information, there may be other factors that cause results not to be as anticipated, estimated, forecast or intended and readers are cautioned that the foregoing list is not exhaustive of all factors and assumptions which may have been used. Should one or more of these risks and uncertainties materialize, or should underlying assumptions prove incorrect, actual results may vary materially from those described in forward-looking information. Accordingly, there can be no assumptions prove incorrect, actual results may vary materially from those described in forward-looking information. Accordingly, there can be no assumpted to place undue reliance on forward-looking information. The forward-looking information contained herein speaks only as of the date of this document. The Company disclaims any intention or obligation to update or revise forward-looking information or to explain any material difference between such and subsequent actual events, except as required by applicable law.

Non-IFRS Measures

Lundin Mining has included certain non-IFRS measures in this document such as realized price per pound, adjusted earnings, adjusted EBITDA, adjusted operating cash flow, free cash flow, net cash (debt), cash cost, and expansionary capital expenditures. Please see the Management's Discussion and Analysis ("MD&A") for three months ended March 31, 2023, for discussion of non-GAAP measures and reconciliations, which information is incorporated by reference herein and which is available under the Company's profile on SEDAR at www.sedar.com. Lundin Mining believes that these measures, in addition to conventional measures prepared in accordance with International Financial Reporting Standards ("IFRS"), provide investors an improved ability to evaluate the underlying performance of Lundin Mining. The non-IFRS measures are intended to provide additional normation and should not be considered in isolation or as a substitute for measures of performance prepared in accordance with IFRS. These measures do not have any standardized meaning prescribed under IFRS, and therefore may not be comparable to other issuers.

A Leader in **Responsible Mining**

Ambitious but achievable: our goal is to reduce Scope 1 & 2 GHG absolute emissions 35% by 2030¹





THE

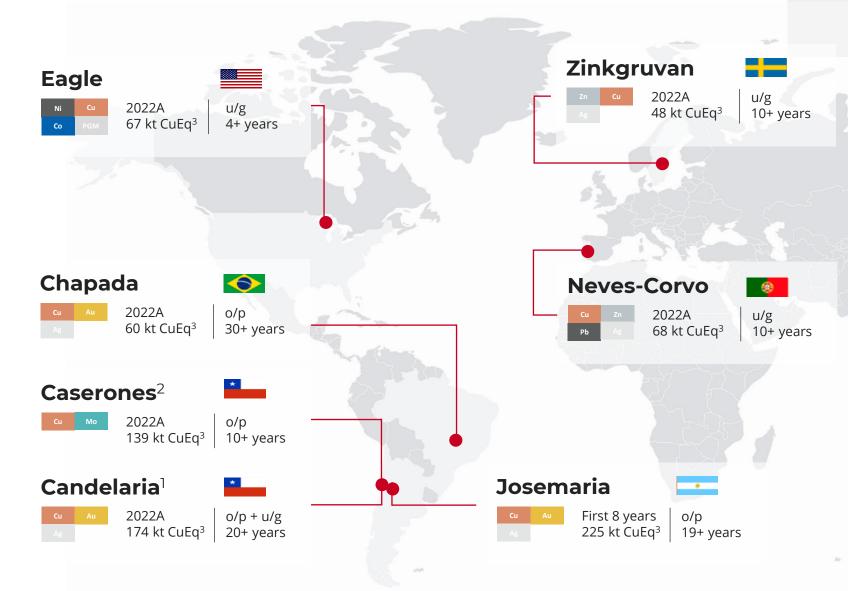
copper

MARK

Candelaria, Electric Employee Bus Fleet, Chile



Mining the metals essential today and for the world's shift to a lower carbon future



1. Lundin Mining holds an 80% interest in Candelaria.

- 2. Announced acquisition for initial 51% interest in Caserones. Please refer to press release of March 27, 2023, entitled "Lundin Mining to Acquire a Majority Interest in the Caserones Copper Mine in Chile".
- 3. 2022A copper equivalent production converted based on 2022 average metal prices (Cu \$3.99/lb, Zn \$1.56/lb, Au \$1,802/oz, Ag \$21.79/oz, Pb \$0.97/lb, Ni \$11.62/lb, Mo \$19.80/lb).
- 4. Copper equivalent production converted based on LT consensus metal prices (Cu \$3.70/lb, Au \$1,680/oz, Ag \$22.30/oz).
- 5. Unless otherwise noted, all information (including scientific and technical information) relating to the Josemaria Project contained in this presentation has been derived from or is based on the "NI 43-101 Technical Report, Feasibility Study for the Josemaria Copper-Gold Project, San Juan Province, Argentina" dated November 5, 2020 (the "Josemaria Technical Report"), prepared by or under the supervision of SRK Consulting (Canada) Inc., and filed under Josemaria Resources' SEDAR profile at <u>www.sedar.com</u>.

Cu Copper & Meaningful Scale & Material Growth

Caserones Acquisition

- large-scale, long-life copper operation
- proximity to Candelaria and Josemaria introduces opportunities to realize and implement supply, logistical and management synergies

Josemaria Project

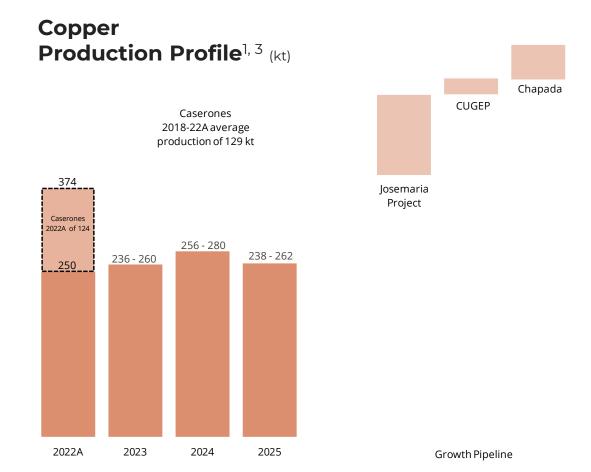
- progressing capital cost and project schedule update study work
- detailed engineering estimated to be ~40% complete

Candelaria Underground Expansion Project

- CUGEP has potential to add ~20,000 tpa to production profile
- Alcaparrosa restart has potential to add ~5,000 tpa

Chapada Expansion Opportunities

 evaluating opportunities to best exploit significant Mineral Resource² base and high-grade Saúva deposit



^{1.} Based on 2022 actual production as reported by the Company and Caserones on a 100% basis. Transaction expected to close in the third quarter of 2023.

3. Copper production guidance for 2023 - 2025 is as announced by news release entitled, "Lundin Mining Announces 2022 Production Results & Provides 2023 Guidance" dated January 12, 2023. Copper production guidance for 2023 is as most recently disclosed in Lundin Mining's MD&A for the year ended December 31, 2022. Growth pipeline potential copper production is illustrative.

^{2.} For more information, please refer Company's news release dated February 8, 2023, entitled "Lundin Mining Announces 2022 Mineral Resource and Mineral Reserve Estimates" on the Company's website (www.lundinmining.com). See also slide 12.

Strong Rationale

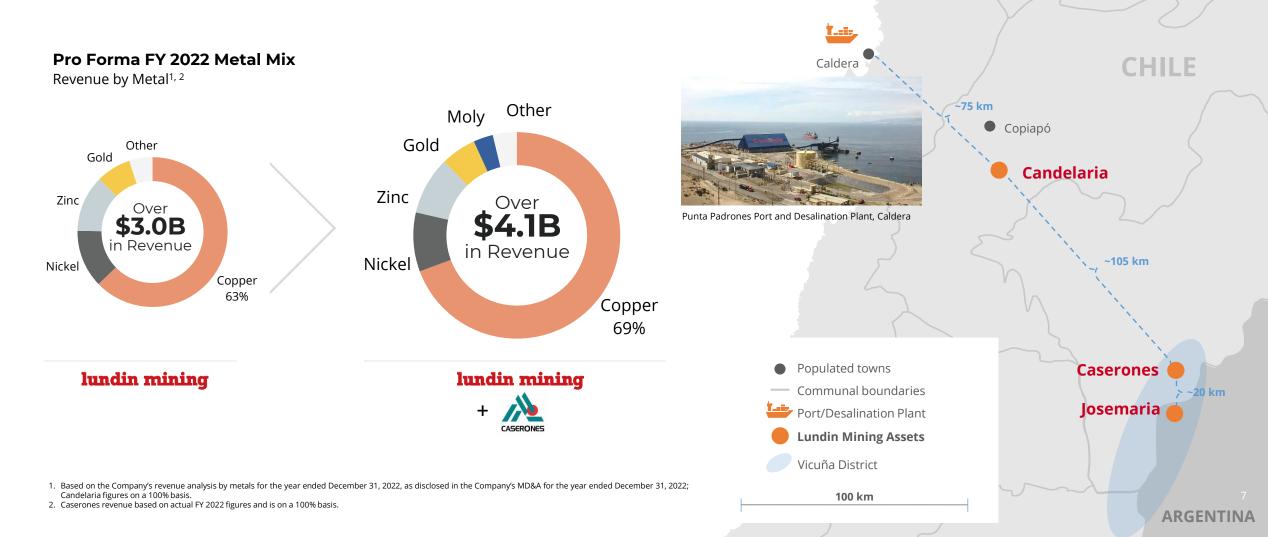
Caserones is a large-scale producer that provides copper growth while leveraging mutual synergies, infrastructure and efficiencies

- initial 51% interest and operatorship with an attractive call option to increase ownership up to 70%
- ~50% pro forma increase in 2022 copper output
- immediately accretive on key financial metrics
- significant untapped exploration potential
- post-acquisition debt leverage continues to remain low
- new partnership with JX Nippon Mining and Metals



Caserones, Chile

Caserones a Highly Complementary Acquisition



Totoralillo

Vicuña District **Exploration Potential**

- significant potential to further increase value in the district leveraging Lundin Mining's copper-focused exploration expertise
- Josemaría is positioned to be the potential center of future development and expansion within the highly prospective district in Argentina



Josemaría Claims

- Las Pailas Claims (application in process)
- **Exploration Targets**



- **Porphyry Alteration**
- Planned Josemaría Project Infrastructure



Zn Production Growth Ramping Up

Top-15 Global Producer of Zinc in Concentrate

Neves-Corvo Zinc Expansion Project Ramping Up

- full mining and processing rates expected to be achieved on a sustainable basis during 2024
- evaluating development of Semblana copper Mineral Resource¹

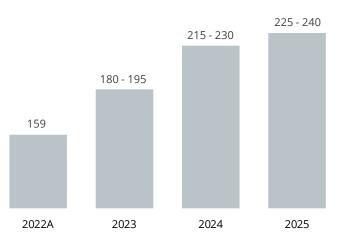
Zinkgruvan

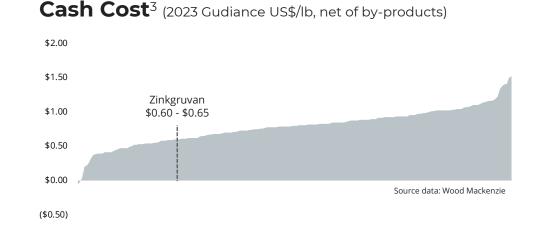
• sequential flotation project construction nearing completion



Neves-Corvo, Portugal

Production Profile² (kt)





1. For more information, please refer Company's news release dated February 8, 2023, entitled "Lundin Mining Announces 2022 Mineral Resource and Mineral Reserve Estimates" on the Company's website (www.lundinmining.com). See also slide 12.

2. Zinc production guidance for 2023 - 2025 is as announced by news released entitled, "Lundin Mining Announces 2022 Production Results & Provides 2023 Guidance" dated January 12, 2023. Zinc production guidance for 2023 is as most recently disclosed in Lundin Mining Announces 2022 Production Results & Provides 2023 Guidance" dated January 12, 2023. Zinc production guidance for 2023 is as most recently disclosed in Lundin Mining Announces 2022 Production Results & Provides 2023 Guidance" dated January 12, 2023. Zinc production guidance for 2023 is as most recently disclosed in Lundin Mining Announces 2022 Production Results & Provides 2023 Guidance" dated January 12, 2023. Zinc production guidance for 2023 is as most recently disclosed in Lundin Mining Announces 2022 Production Results & Provides 2023 Guidance" dated January 12, 2023. Zinc production guidance for 2023 is as most recently disclosed in Lundin Mining Announces 2022 Production Results & Provides 2023 Guidance" dated January 12, 2023. Zinc production Results & Provides 2023 Guidance" dated January 12, 2023. Zinc production Results & Provides 2023 Guidance" dated January 12, 2023. Zinc production Results & Provides 2023 Guidance" dated January 12, 2023. Zinc production Results & Provides 2023 Guidance" dated January 12, 2023. Zinc production Results & Provides 2023 Guidance" dated January 12, 2023. Zinc production Results & Provides 2023 Guidance" dated January 12, 2023. Zinc production Results & Provides 2023 Guidance" dated January 12, 2023. Zinc production Results & Provides 2023 Guidance" dated January 12, 2023. Zinc production Results & Provides 2023 Guidance" dated January 12, 2023. Zinc production Results & Provides 2023 Guidance" dated January 12, 2023. Zinc production Results & Provides 2023 Guidance" dated January 12, 2023. Zinc production Results & Provides 2023 Guidance" dated January 13, 2023. Zinc production Results & Provides 2023 Guidance" dated January 13, 2023. Zinc production Results & Provides 2023 Guidance" dated January 13, 2023

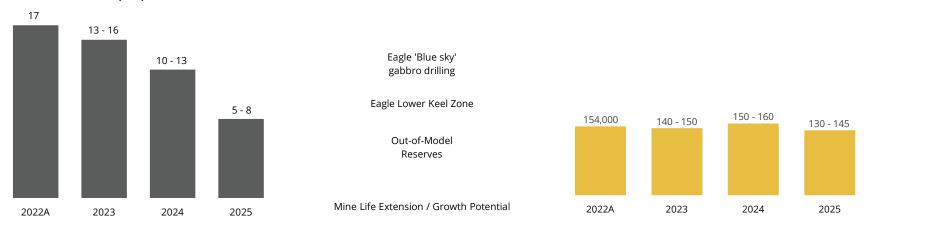
3. Zinc cash cost guidance for 2023 is as announced by news release entitled, "Lundin Mining Announces 2022 Production Results & Provides 2023 Guidance" dated January 12, 2023, and as most recently disclosed in Lundin Mining's MD&A for the year ended December 31, 2022.

Ni Nickel Low-Cost Producer

- Eagle is only primary nickel mine in the U.S.A.
- produces high-quality nickel concentrate containing payable copper, cobalt and platinum group metals
- evaluating potential options to include considerable amount of lower grade mineralization into future production plans

Significant By-Product Credits

- significant gold production growth with development of Josemaria², potential expansion at Chapada and development of Saúva
- Candelaria's gold and silver production subject to stream agreement; currently 68% of total production, to step down to 40% in ~2027
- Chapada's gold production and Josemaria precious metals entirely unencumbered



Production³ (koz)

Nickel production guidance for 2023 - 2025 is as announced by news release entitled, "Lundin Mining Announces 2022 Production Results & Provides 2023 Guidance" dated January 12, 2023. Nickel production guidance for 2023 is as most recently disclosed in Lundin Mining's MD&A for the year ended December 31, 2022.
Based on production information derived from the "NI 43-101 Technical Report, Feasibility Study for the Josemaria Copper-Gold Project, San Juan Province, Argentina" dated November 5, 2020. See slide 12.

3. Gold production guidance for 2023 - 2025 is as announced by news release entitled, "Lundin Mining Announces 2022 Production Results & Provides 2023 Guidance" dated January 12, 2023. Gold production guidance for 2023 is as most recently disclosed in Lundin Mining's MD&A for the year ended December 31, 2022. Growth pipeline potential gold production is illustrative.

10

Chapada

Josemaria

Project

Growth Pipeline

Production¹ (kt)



High Quality Operations

Meaningful Scale & Material Growth

Financial Strength

TSX: LUN NASDAQ STOCKHOLM: LUMI

NI 43-101

Unless otherwise indicated, Lundin Mining Corporation (the "Company") has prepared the technical information in this presentation including Mineral Reserve and Mineral Resource estimates ("Technical Information") based on information contained in the technical reports and news releases (collectively the "Disclosure Documents") available under the Company's profile and the profile of the Company's wholly-owned subsidiary, Josemaria Resources Inc. ("Josemaria Resources") (100% owner of the Josemaria Project) on SEDAR at www.sedar.com. Each Disclosure Document was prepared by or under the supervision of a qualified Person") as defined in National Instrument 43-101 – Standards of Disclosure for Mineral Projects of the Canadian Securities Administrators ("NI 43-101"). For readers to fully understand the information. Readers are advised that Mineral Resource estimates that are not Mineral Reserves do not have demonstrated economic viability. The Disclosure Documents are each intended to be read as a whole, and sections should not be read or relied upon out of context. The Technical Information is subject to the assumptions and qualifications.

The Technical Information in this presentation has been prepared in accordance NI 43-101 and has been reviewed and approved by Arman Barha, P.Eng. Vice President, Technical Services of the Company, a "Qualified Person" under NI 43-101. Mr. Barha has verified the data disclosed in this presentation and no limitations were imposed on his verification process.

Mineral Resource and Mineral Reserve estimates are shown on a 100% basis and Lundin Mining's share is reported reflecting 80% ownership of Candelaria. The Measured and Indicated Mineral Resource estimates are inclusive of those Mineral Resource estimates modified to produce the Mineral Reserve estimates, with the exception of Josemaria and Suruca are effective as at December 31, 2022. The Josemaria Mineral Resource estimates are effective as at July 10, 2020 and the Mineral Reserve estimates are effective as at September 28, 2020. The Suruca Mineral Reserves estimates are effective as at June 30, 2019. Estimates for all operations are prepared by or under the supervision of a Qualified Person as defined in NI 43-101 or have been audited by independent Qualified Persons on behalf of the Company.

Mineral Reserves for all active mines have been estimated using metal prices of \$3.35/lb copper, \$1.15/lb zinc, \$0.90/lb lead, \$7.50/lb nickel and \$1,600/oz gold. Exchange rates used were EUR/USD 1.25, USD/SEK 7.50, USD/CLP 700 and USD/BRL 5.00 for Mineral Reserve and Mineral Resource estimates. For the Suruca gold deposit Mineral Reserve, the metal prices used were \$3.00/lb copper and \$1,250/oz gold and an exchange rate of USD/BRL 3.95. For the Josemaria Mineral Reserve, the metal prices used were \$3.00/lb copper, \$1,500/oz gold and an exchange rate of USD/BRL 3.95. For the Josemaria Mineral Reserve, the metal prices used were \$3.00/lb copper, \$1,500/oz gold and \$18.00/oz silver.

Candelaria and La Española open pit Mineral Resource estimates are reported within a conceptual pit shell based on metal prices of \$4.02/lb copper and \$1,600/oz gold with cut-off grades of 0.15% and 0.17% copper, respectively. Underground Mineral Resources are estimated at cut-off grades of 0.40% and 0.45% copper for Candelaria underground and Ojos del Salado, respectively. Mineral Reserves for the Candelaria open pit, Española open pit and underground for the Candelaria property are estimated at cut-off grades of 0.15%, 0.17% and 0.44% copper, respectively. Underground Mineral Reserves for the Santos mine at Ojos del Salado is estimated at a cut-off grade of 0.51% copper. lose Bello Soto, Chief Geological and Resources Modeling, a Registered Member of Chilean Mining Commission, employed by the Candelaria Copper Mining Complex, reviewed and verified the Mineral Resource estimates for Candelaria and Ojos del Salado mines. Mr. Bello is a Qualified Person as defined under NI 43-101. The Chapada and Suruca copper-gold Mineral Resource estimates are reported within a conceptual pit shell based on metal prices of \$4.02/lb copper and \$1.800/oz gold and at open pit discard NSR cut-off grade of \$4.72/t. For the Suruca gold only Mineral Resource estimates, cut-off grades of 0.16 g/t gold for oxides and 0.23 g/t for sulphides were used. Mineral Reserves for the Chapada open pit are estimated at metal prices of \$3.35/lb copper and \$1,600/oz gold and at open pit discard NSR cut-off grade of \$4.72/t. For the Suruca gold only Mineral Reserve estimates cut-off grades of 0.19 g/t gold for oxides and 0.30 g/t for sulphides are used. Arthur Oppitz, FAusIMM, Principal Mining Engineer, Lundin Mining, reviewed and verified the Mineral Reserve estimates for Chapada mine. Mr. Oppitz is Qualified Person as defined under NI 43-101. The Eagle Mineral Resource and Mineral Reserve estimates are reported using NSR cut-offs of \$138/t, \$140/t and \$156/t for Eagle, Upper Keel and Eagle East zones, respectively. The NSR is calculated on a recovered pavable basis considering nickel, copper, cobalt, gold and PGM grades, metallurgical recoveries, prices and realization costs. The Eagle East Mineral Resources are estimated using metal prices for Eagle East: \$9,00/lb Ni, \$4,02/lb Cu, The same metal prices used for Upper Keel except for nickel at \$9.60/lb. The Josemaria open pit Mineral Resource estimates are reported within a conceptual pit shell based on metal prices of \$3.00/lb copper, \$1,500/oz gold and \$18.00/oz silver with a cut-off grade of 0.10% copper. Mineral Reserve estimates for Josemaria are estimated at cut-off NSR values ranging from \$5.16/t to \$5.22/t, based on metallurgical unit. Mr. Dustin Smiley, P.Eng., Manager, Mine Engineering and Costing, Lundin Mining reviewed and verified the Mineral Reserves estimates for Josemaria project. The copper Mineral Resource estimates are reported within geological volumes based on a nominal cut-off grade of 1.0% copper and the zinc Mineral Resource estimates are reported within geological volumes based on a nominal zinc cut-off grade of 4.5% zinc. The copper and zinc Mineral Reserve estimates have been calculated using variable NSR values ranging from EUR 44/t to EUR 60/t based on areas and mining methods. The NSR is calculated on a recovered payable basis considering copper, lead, zinc and silver grades, metallurgical recoveries, prices and realization costs. Sandra Santos, CEng MIMMM, Geological Engineer at Neves-Corvo, reviewed and verified the Mineral Resource estimates for the Neves-Corvo mine. Ms. Santos is Qualified Person as defined under NI 43-101. The Mineral Resources at Semblana are estimated above a cut-off grade of 1.0% copper. The Saúva open pit Mineral Resource estimates are reported within a conceptual pit shell based on metal prices of \$4.02/lb copper and \$1,800/oz gold with a cut-off grade of 0.16% copper equivalent. Copper equivalency is based on metallurgical recoveries of 79% for copper and 68% for gold. The zinc Mineral Resources are estimated within optimized stope volumes, using a 3.5 m minimum mining width, based on an area dependent marginal NSR cut-off between SEK 515/t and SEK 710/t. The copper Mineral Resource estimates are reported within optimized stope volumes above a cut-off NSR values ranging from SEK 580/t to SEK 600/t. The zinc and copper Mineral Reserves are estimated at NSR cut-off values ranging from SEK 750/t to SEK 950/t NSR. The NSR is calculated on a recovered payable basis considering copper, lead, zinc and silver grades, metallurgical recoveries, prices and realization costs. Refer to the Company's news release dated February 8, 2023 entitled "Lundin Mining Announces 2022 Mineral Resource and Mineral Reserve Estimates" on the Company's website at www.lundinmining.com.

For further Technical Information on the Company's material properties, refer to the following technical reports, each of which is available on the Company's SEDAR profile at www.sedar.com:

Candelaria: technical report entitled Technical Report for the Candelaria Copper Mining Complex, Atacama Region, Region III, Chile dated February 22, 2023. Chapada: technical report entitled Technical Report on the Chapada Mine, Goiás State, Brazil dated October 10, 2019. Eagle Mine: technical report entitled Technical Report on the Eagle Mine, Michigan, U.S.A. dated February 22, 2023. Neves-Corvo: technical report entitled NI 43-101 Technical Report on the Neves-Corvo Mine, Portugal dated February 22, 2023. Josemaria Project: technical report entitled NI 43-101 Technical Report, Feasibility Study for the Josemaria Copper-Gold Project, San Juan Province, Argentina, which is available on Josemaria Resources' SEDAR profile at www.sedar.com.



www.lundinmining.com | TSX: LUN | Nasdaq Stockholm: LUMI